

DONOW:

Review your neighbor's spread for any errors.

Proofread and share corrections.





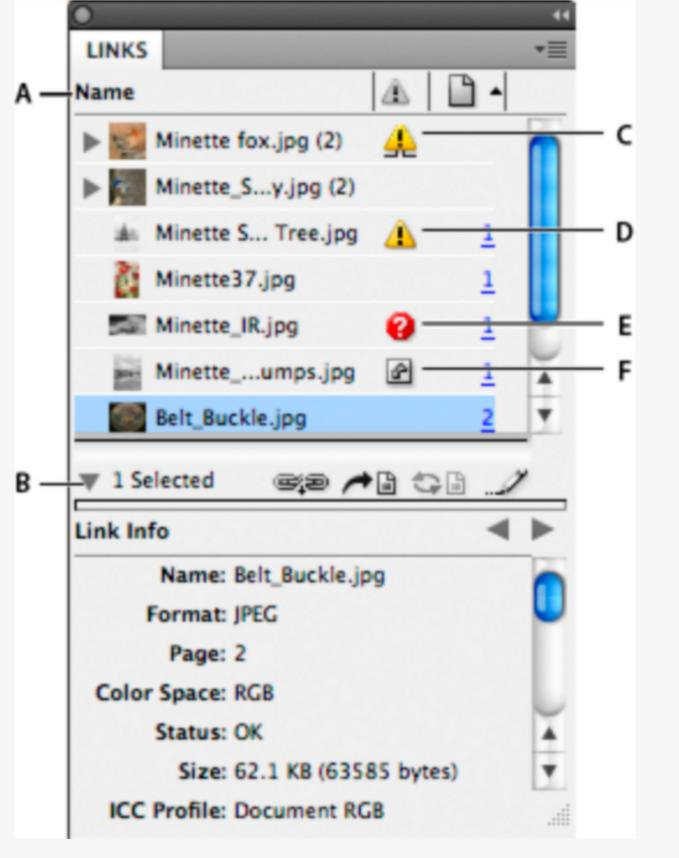
OBJECTIVES:

You will successfully package, PDF, and submit your final spread.

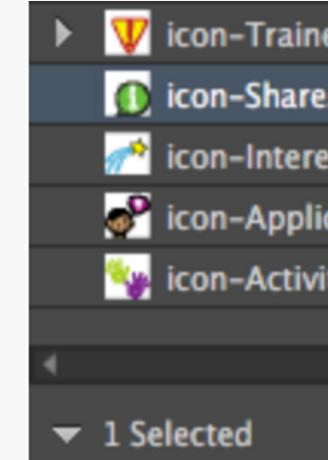
You will peer review a staff member's work, checking for all criteria.

You will check links, proofread, and correct errors on your spread.





CHECK YOUR LINKS NOMISSING LINKS





Links panel

A. Category columns **B.** Show/Hide Link Information **C.** One or more instances modified icon **D.** Modified icon **E.** Missing-link icon **F.** Embedded-link icon



ersNote.ai (2)			?		
e.ai			?	<u>7</u>	
est.ai			?	Z	
ication.ai			?	<u>8</u>	
ity.ai			?	<u>8</u>	
					_
					•
	۵	9	-> ≌	Э	1

PACKAGING

File > Package

Packaging combines all files and fonts so other users can access your file without trouble.

Name the folder: page number topic

Save it in a folder named "finished spreads"



EXPORTING PDF

File > Export place it INSIDE the packaged folder

Export Adobe PDF

Change Adobe PDF Preset to Press Quality

Adobe PDF Preset: [Press Quality]

Standard: None

General

General

Description:

Use these settings to create Adobe PDF documents best suited for high-quality prepress printing. Created PDF documents can be opened with Acrobat and Adobe Reader 5.0 and later.

Compression

Marks and Bleeds

Output

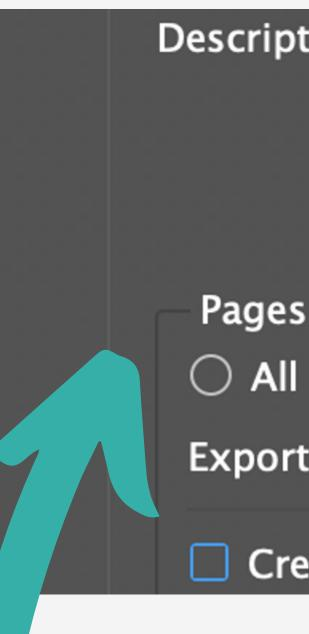


Impatibility: Acrobat 5 (PDF 1.4)

EXPORTING PDF

Pages Select Export As 'Pages'

Enter Range 1 for a single page or 2-3 for a double spread if you have a 3 page document.







otion:	[Based on '[Press Quality]'] Use documents best suited for high PDF documents can be opened and later.				
s I O rt As	Range: 2-3 ~ Pages O Spreads				
eate S	eparate PDF Files				



MARKS AND BLEEDS

Export Adobe PDF

Standard: None

check Use Document Bleed Settings

-			
G	Θ	Θ	21
-	-	 -	1 1

Compression

Marks and Bleeds

Output

Advanced

Security

Marks and Bleeds

Marks

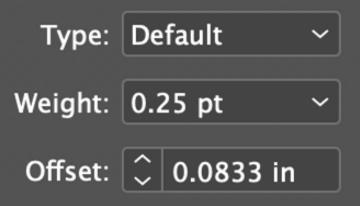
- □ All Printer's Marks
 - Crop Marks
 - Bleed Marks
 - Registration Marks
 - **Color Bars**
 - Page Information

Bleed and Slug

Use Document Bleed Settings

Bleed:

Compatibility: Acrobat 5 (PDF 1.4)



OPEN YOUR PDF OUTSIDE OF INDESIGN AND TRIPLE CHECK USING THE SPREAD CHECKLIST





ALL GOOD? CONGRATULATIONS! YOU FINISHED YOUR FIRST SPREAD!

TIME TO SUBMIT!